

#### Is Now Part of



# ON Semiconductor®

# To learn more about ON Semiconductor, please visit our website at www.onsemi.com

Please note: As part of the Fairchild Semiconductor integration, some of the Fairchild orderable part numbers will need to change in order to meet ON Semiconductor's system requirements. Since the ON Semiconductor product management systems do not have the ability to manage part nomenclature that utilizes an underscore (\_), the underscore (\_) in the Fairchild part numbers will be changed to a dash (-). This document may contain device numbers with an underscore (\_). Please check the ON Semiconductor website to verify the updated device numbers. The most current and up-to-date ordering information can be found at <a href="www.onsemi.com">www.onsemi.com</a>. Please email any questions regarding the system integration to Fairchild <a href="guestions@onsemi.com">guestions@onsemi.com</a>.

ON Semiconductor and the ON Semiconductor logo are trademarks of Semiconductor Components Industries, LLC dba ON Semiconductor or its subsidiaries in the United States and/or other countries. ON Semiconductor owns the rights to a number of patents, trademarks, copyrights, trade secrets, and other intellectual property. A listing of ON Semiconductor's product/patent coverage may be accessed at www.onsemi.com/site/pdf/Patent-Marking.pdf. ON Semiconductor reserves the right to make changes without further notice to any products herein. ON Semiconductor makes no warranty, representation or guarantee regarding the suitability of its products for any particular purpose, nor does ON Semiconductor assume any liability arising out of the application or use of any product or circuit, and specifically disclaims any and all liability, including without limitation special, consequential or incidental damages. Buyer is responsible for its products and applications using ON Semiconductor products, including compliance with all laws, regulations and safety requirements or standards, regardless of any support or applications information provided by ON Semiconductor. "Typical" parameters which may be provided in ON Semiconductor data sheets and/or specifications can and do vary in different applications and actual performance may vary over time. All operating parameters, including "Typicals" must be validated for each customer application by customer's technical experts. ON Semiconductor does not convey any license under its patent rights nor the rights of others. ON Semiconductor products are not designed, intended, or authorized for use as a critical component in life support systems or any EDA Class 3 medical devices or medical devices with a same or similar classification in a foreign jurisdiction or any devices intended for implantation in the human body. Should Buyer purchase or use ON Semiconductor products for any such unintended or unauthorized application, Buyer shall indemnify and hold ON Semiconductor and its officer



November 2013

## **RHRP3060**

## 30 A, 600 V Hyperfast Diodes

#### **Features**

- Hyperfast Recovery trr = 45 ns (@ IF = 30 A)
- Max Forward Voltage, V<sub>F</sub> = 2.1 V (@ T<sub>C</sub> = 25°C)
- 600 V Reverse Voltage and High Reliability
- Avalanche Energy Rated
- RoHS Compliant

#### **Applications**

- · Switching Power Supplies
- · Power Switching Circuits
- General Purpose

#### **Ordering Informations**

Part Number	Package	Brand	
RHRP3060	TO-220AC-2L	RHRP3060	

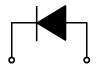
#### **Description**

The RHRP3060 is a hyperfast diode with soft recovery characteristics. It has the half recovery time of ultrafast diodes and is silicon nitride passivated ionimplanted epitaxial planar construction. These devices are intended to be used as freewheeling clamping diodes and diodes in a variety of switching power supplies and other power switching applications. Their low stored charge and hyperfast soft recovery minimize ringing and electrical noise in many power switching circuits reducing power loss in the switching transistors.

## **Pin Assignments**



TO-220



1. Cathode 2. Anode

## **Absolute Maximum Ratings**

Symbol	Parameter	RHRP3060	Unit
V <sub>RRM</sub>	Peak Repetitive Reverse Voltage	600	V
V <sub>RWM</sub>	Working Peak Reverse Voltage	600	V
V <sub>R</sub>	DC Blocking Voltage	600	V
I <sub>F(AV)</sub>	Average Rectified Forward Current (T <sub>C</sub> = 120°C)	30	Α
I <sub>FRM</sub>	Repetitive Peak Surge Current (Square Wave, 20KHz)	70	Α
I <sub>FSM</sub>	Nonrepetitive Peak Surge Current (Halfwave, 1 Phase, 60Hz)	325	Α
P <sub>D</sub>	Maximum Power Dissipation	125	W
E <sub>AVL</sub>	Avalanche Energy (See Figures 10 and 11)	20	mJ
T <sub>J</sub> , T <sub>STG</sub>	Operating and Storage Temperature	-65 to 175	°C

## **Electrical Characteristics** $T_C = 25$ °C unless otherwise noted

Symbol	Took Conditions	RHRP3060			11
	Test Conditions	Min.	Тур.	Max.	Unit
V <sub>F</sub>	I <sub>F</sub> = 30 A	-	-	2.1	V
	I <sub>F</sub> = 30 A, T <sub>C</sub> = 150°C	-	-	1.7	V
$I_{R} \qquad V_{R} = 400 \text{ V}$ $V_{R} = 600 \text{ V}$ $V_{R} = 400 \text{ V}, T_{C} = 150^{\circ}\text{C}$ $V_{R} = 600 \text{ V}, T_{C} = 150^{\circ}\text{C}$	V <sub>R</sub> = 400 V	-	-	-	μΑ
	V <sub>R</sub> = 600 V	-	-	250	μΑ
	V <sub>R</sub> = 400 V, T <sub>C</sub> = 150°C	-	-	-	mA
	V <sub>R</sub> = 600 V, T <sub>C</sub> = 150°C	-	-	1.0	mA
· ·	I <sub>F</sub> = 1 A, dI <sub>F</sub> /dt = 200 A/μs	-	-	40	ns
	I <sub>F</sub> = 30 A, dI <sub>F</sub> /dt = 200 A/μs	-	-	45	ns
t <sub>a</sub>	I <sub>F</sub> = 30 A, dI <sub>F</sub> /dt = 200 A/μs	-	22	-	ns
t <sub>b</sub>	I <sub>F</sub> = 30 A, dI <sub>F</sub> /dt = 200 A/μs	-	18	-	ns
Q <sub>RR</sub>	I <sub>F</sub> = 30 A, dI <sub>F</sub> /dt = 200 A/μs	-	100	-	nC
CJ	V <sub>R</sub> = 600 V, I <sub>F</sub> = 0 A	-	85	-	pF
$R_{\theta JC}$		-	-	1.2	°C/W

#### **DEFINITIONS**

 $V_F$  = Instantaneous forward voltage (pw = 300 $\mu$ s, D = 2%)

 $I_R$  = Instantaneous reverse current.

 $t_{rr}$  = Reverse recovery time (See Figure 9), summation of  $t_a$  +  $t_b$ .

 $t_a$  = Time to reach peak reverse current (See Figure 9).

 $t_b$  = Time from peak  $I_{RM}$  to projected zero crossing of  $I_{RM}$  based on a straight line from peak  $I_{RM}$  through 25% of  $I_{RM}$  (See Figure 9).

Q<sub>RR</sub> = Reverse recovery charge.

C<sub>J</sub> = Junction Capacitance.

 $R_{\theta JC}$  = Thermal resistance junction to case.

pw = pulse width.

D = Duty cycle.

## **Typical Performance Characteristics**

Figure 1. Forward Current vs Forward Voltage

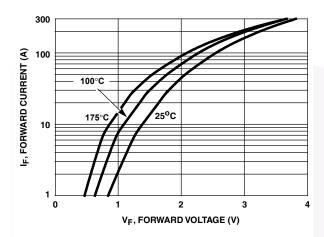


Figure 3. t<sub>rr</sub>, t<sub>a</sub> and t<sub>b</sub> Curves vs Forward Current

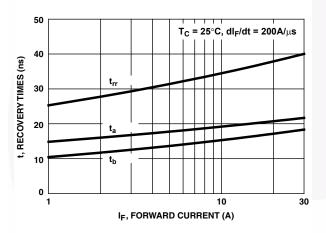


Figure 5. t<sub>rr</sub>, t<sub>a</sub> and t<sub>b</sub> Curves vs Forward Current

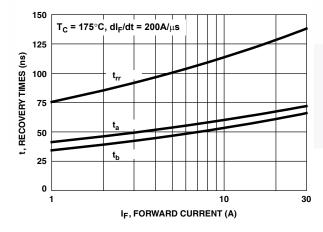


Figure 2. Reverse Currnt vs Reverse Voltage

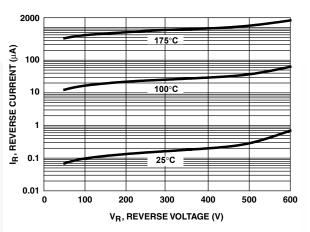


Figure 4. t<sub>rr</sub>, t<sub>a</sub> and t<sub>b</sub> Curves vs Forward Current

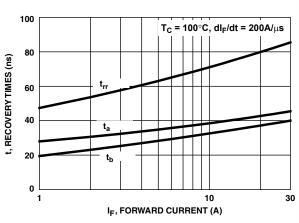
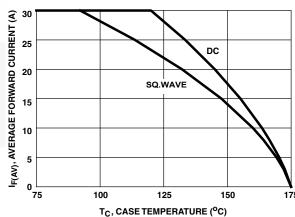
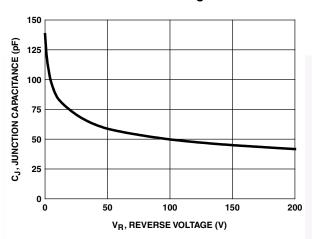


Figure 6. Current Derating Curve



### Typical Performance Characteristics (Continued)

Figure 7. Junction Capacitance vs Reverse Voltage



#### **Test Circuit and Waveforms**

Figure 8. t<sub>rr</sub> Test Circuit

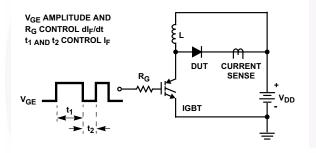


Figure 10. Avalanche Energy Test Circuit

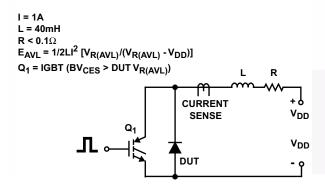


Figure 9. t<sub>rr</sub> Waveforms and Definitions

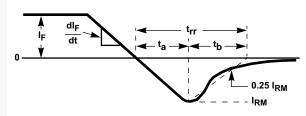
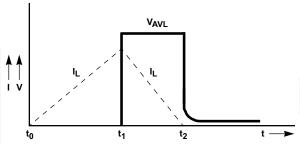
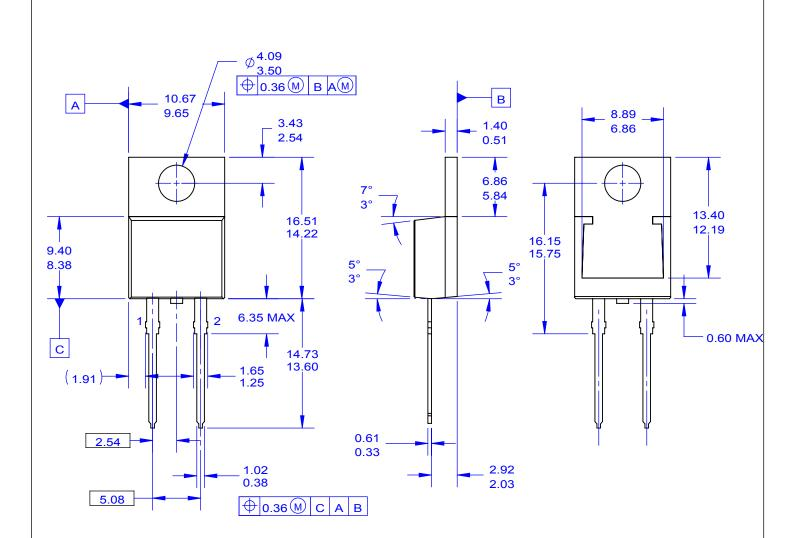
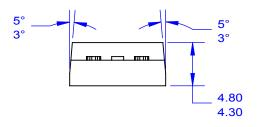


Figure 11. Avalanche Current and Voltage Waveforms









#### **NOTES**:

- A. PACKAGE REFERENCE: JEDEC TO220,ISSUE K, VARIATION AC,DATED APRIL 2002.
- B. ALL DIMENSIONS ARE IN MILLIMETERS.
- C. DIMENSION AND TOLERANCE AS PER ASME Y14.5-2009.
- D. DIMENSIONS ARE EXCLUSIVE OF BURRS, MOLD FLASH AND TIE BAR PROTRUSIONS.
- E. DRAWING FILE NAME: TO220A02REV5

ON Semiconductor and in are trademarks of Semiconductor Components Industries, LLC dba ON Semiconductor or its subsidiaries in the United States and/or other countries. ON Semiconductor owns the rights to a number of patents, trademarks, copyrights, trade secrets, and other intellectual property. A listing of ON Semiconductor's product/patent coverage may be accessed at <a href="www.onsemi.com/site/pdt/Patent-Marking.pdf">www.onsemi.com/site/pdt/Patent-Marking.pdf</a>. ON Semiconductor reserves the right to make changes without further notice to any products herein. ON Semiconductor assume any liability arising out of the application or use of any product or circuit, and specifically disclaims any and all liability, including without limitation special, consequential or incidental damages. Buyer is responsible for its products and applications using ON Semiconductor products, including compliance with all laws, regulations and safety requirements or standards, regardless of any support or applications information provided by ON Semiconductor. "Typical" parameters which may be provided in ON Semiconductor data sheets and/or specifications can and do vary in different applications and actual performance may vary over time. All operating parameters, including "Typicals" must be validated for each customer application by customer's technical experts. ON Semiconductor does not convey any license under its patent rights nor the rights of others. ON Semiconductor products are not designed, intended, or authorized for use as a critical component in life support systems or any FDA Class 3 medical devices or medical devices with a same or similar classification in a foreign jurisdiction or any devices intended for implantation in the human body. Should Buyer purchase or use ON Semiconductor products for any such unintended or unauthorized application, Buyer shall indemnify and hold ON Semiconductor and its officers, employees, subsidiaries, affiliates, and distributors harmless against all claims, costs, damages, and exp

#### **PUBLICATION ORDERING INFORMATION**

#### LITERATURE FULFILLMENT:

Literature Distribution Center for ON Semiconductor 19521 E. 32nd Pkwy, Aurora, Colorado 80011 USA Phone: 303-675-2175 or 800-344-3860 Toll Free USA/Canada Fax: 303-675-2176 or 800-344-3867 Toll Free USA/Canada Email: orderlit@onsemi.com N. American Technical Support: 800–282–9855 Toll Free USA/Canada
Europe, Middle East and Africa Technical Support: Phone: 421 33 790 2910
Japan Customer Focus Center
Phone: 81–3–5817–1050

ON Semiconductor Website: www.onsemi.com

Order Literature: http://www.onsemi.com/orderlit

For additional information, please contact your local Sales Representative

# **Mouser Electronics**

**Authorized Distributor** 

Click to View Pricing, Inventory, Delivery & Lifecycle Information:

**ON Semiconductor:** 

RHRP3060 RHRP3060\_F102 RHRP3060-F102